

Coláiste na hOllscoile Corcaigh

Kynurenine production is reduced by acute tryptophan depletion: Implications for cognitive impairment in brain-gut axis disorders

EMAIL: pj.kennedy@ucc.ie

P.J. Kennedy^{1,2}, A. P. Allen^{1,2}, A. O'Neill¹, E.M.M. Quigley^{1,3}, J. F. Cryan^{1,4}, T. G. Dinan^{1,2}, G.Clarke^{1,2} University College Cork, Ireland ¹Alimentary Pharmabiotic Centre, ²Department of Medicine, ⁴Department of Anatomy & Neuroscience, University College Cork, Cork, Ireland.



glucocorticoids or inflammatory cytokines

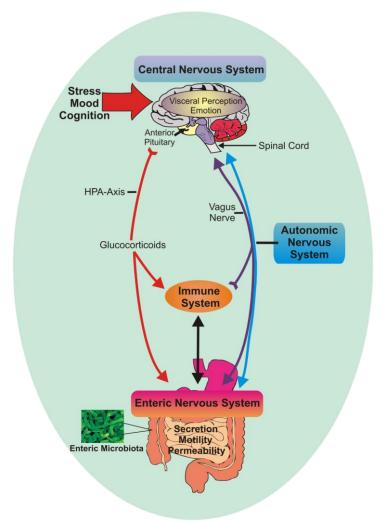


Figure 2. The brain-gut axis

1. Introduction

- Acute tryptophan depletion (ATD) has commonly been used to examine the behavioral and cognitive consequences of challenging the serotonergic system in healthy and vulnerable populations. However, the specificity of ATD to modulate serotonergic activity alone has recently come under scrutiny (1)
- The impact of ATD on kynurenine production, the predominant pathway of tryptophan metabolism (Figure 1), has yet to be determined
- Irritable bowel syndrome (IBS) is a brain gut-axis disorder (Figure 2), in which altered tryptophan metabolism along the kynurenine pathway (2) and impaired visuospatial memory performance (3) have been reported
- Manipulating kynurenine and downstream metabolites may modulate central nervous system glutamatergic and cholinergic signaling, key neurotransmitter systems in regulating cognitive function, in addition to affecting gastrointestinal symptomatology (Figure 3)
- However, whether altered tryptophan metabolism along the kynurenine pathway underlies cognitive impairment in IBS is currently unknown

2. Aims

WAIS-R Full Scale IQ

Years of Education

IBS Symptoms

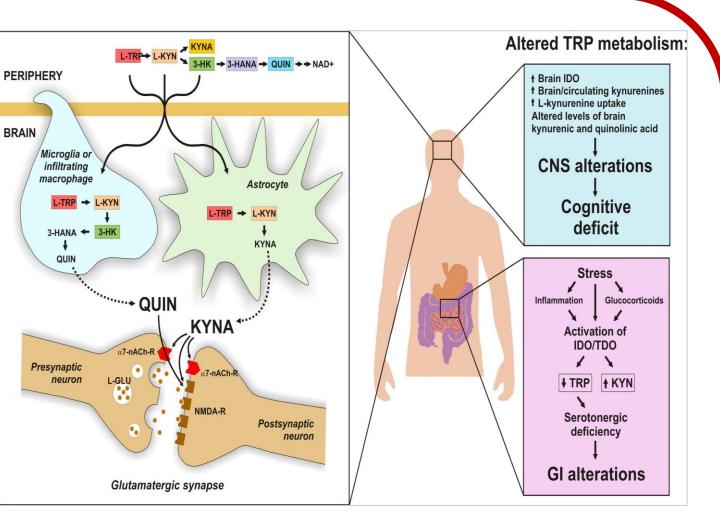
STAI State

BDI-II

Units of Alcohol per week

Hormonal Contraceptive Use (%)

- Determine if ATD significantly alters peripheral kynurenine levels in healthy participants and in patients with IBS
- Investigate if modulating peripheral kynurenine production affects cognitive performance



Study Design:

Double blind, placebo controlled, crossover design.

Study Population:

- 9 female, Rome III positive IBS patients & 14 matched female healthy control participants (see Table 1 for sample characteristics at baseline)
- All participants screened for psychiatric co-morbidity using the MINI Psychiatric interview
- Females not using contraceptive tested during follicular phase of cycle

Acute Tryptophan Depletion (ATD):

Participants consume a drink containing a number of amino acids but lacking tryptophan. As tryptophan competes with other amino acids to cross the blood brain barrier (BBB),

experimentally reducing blood levels limits the amount crossing the BBB for further metabolism (see **Figure 4**).


Amino Acid Drink Composition:


- The ATD (**Trp-**) amino acid mixture (100 g; *Glanbia Nutritionals, Germany GmbH*) was based on a previously published composition (6,7)
- The control (**Trp+**) mixture had the addition of 3g of L-Tryptophan
- A maintenance mix of approximately 30.5g (~78 % malodextrin (MD) to ~22% sunflower oil), was added to the amino acid mixture to provide caloric sustenance.
- The total quantity of the amino acid mix was reduced by 20% to account for lower body weight of females.

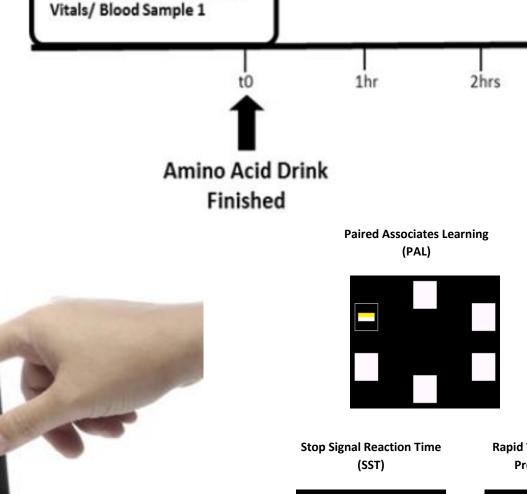
Experimental Day Timeline (separated by at least 7 days): Plasma free and bound tryptophan/ total kynurenine:

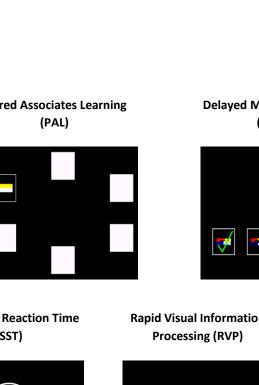
High Performance Liquid Chromatography (HPLC)

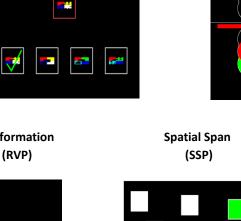
Cognitive Function:









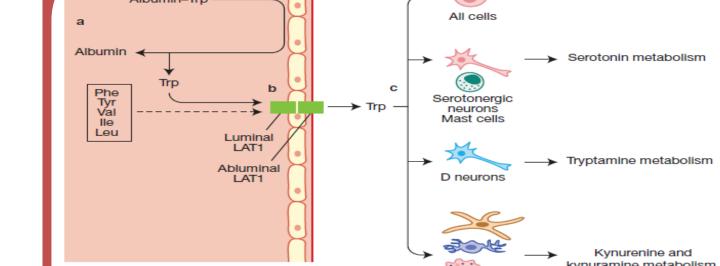


Lunch



Cognitive Assessmen

3. Methods



Arousal/ Blood sample

Table 1: Comparisons between IBS patients, and healthy controls on demographic and clinical characteristics. Study participants were matched on the basis of age, IQ, years of education, body mass index (BMI) and units of alcohol consumed per week. Patients and controls did not significantly differ on state/ trait anxiety, depression, perceived stress, or sleep quality. Data are expressed as mean ± SEM. Independent samples t-tests using IBM SPSS V20.0 were used to determine group differences. IBS, irritable bowel syndrome; WAIS-R, Wechsler Adult Intelligence Scale-Revised; STAI, State-Trait Anxiety Inventory; BDI-II, Beck Depression Inventory; PSS, Perceived Stress Scale; PSQI, Pittsburgh Sleep Quality Index.

Baseline Sample Characteristics

IBS (n=9)

22.78 ± 1.24

24.12 ± 1.19

108.56 ± 2.16

17.56 ± 0.84

 3.44 ± 0.86

7 (77.8 %)

142.44 ± 18.76

 34 ± 2.24

32.44 ± 2.71

 7.56 ± 2.19

 14.38 ± 1.74

6.11 ± 1.32

0.37

0.62

<0.001***

0.057

0.21

0.18

Healthy Controls (n=14)

21.54 ± 0.45

23.92 ± 2.84

106.28 ± 2.23

16.93 ± 1.59

 4.18 ± 1.01

12 (85.7%)

25.92 ± 7.65

34.5 ± 2.28

27.36 ± 1.06

4.5 ± 1.27

11.93 ± 1.69

 4.21 ± 0.72

4. Results

Effects of ATD on Plasma Tryptophan & Kynurenine Levels

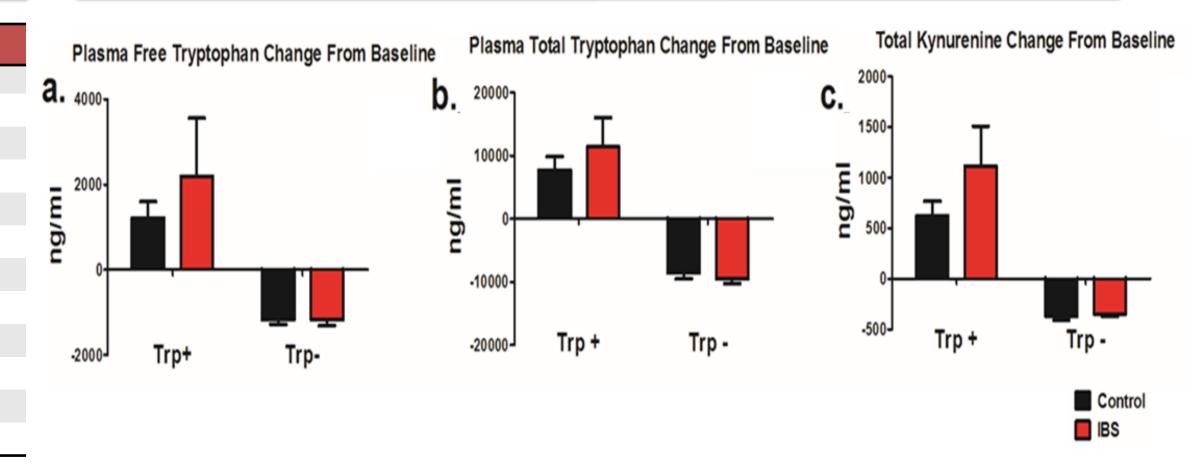


Figure 5. a. There was a significant main effect of treatment on plasma free tryptophan levels (F(1, 21)= 20.618, p < 0.001, $\eta_n^2 = 0.495$) but no differential effect between patients with IBS and healthy controls (F(1, 21)= 0.812) p=0.378, $\eta_n^2=0.037$). Plasma free tryptophan significantly increased following the control (Trp+) drink (p=0.008) and significantly decreased following the ATD (Trp-) drink (p<0.001); b. There was a significant main effect of treatment on plasma total tryptophan levels (F(1, 21)= 55.582, p < 0.001, $\eta_p^2 = 0.726$), but no differential group effect (F(1, 21)= 0.506, p= 0.485, η_n^2 = 0.024). Plasma total tryptophan significantly increased following the control (Trp+) drink (p=<0.001) and significantly decreased following the ATD (Trp-) drink (p<0.001). c. There was a significant main effect of treatment on plasma total kynurenine levels (F(1, 21)= 46.601, p < 0.001, $\eta_n^2 = 0.689$), but no differential group effect (F(1, 20)= 2.963, p= 0.101, η_n^2 = 0.129). Plasma total kynurenine significantly increased following the control (Trp+) drink (p=<0.001) and significantly decreased following the ATD (Trp-) drink (p<0.001). Data are expressed as mean ± SEM.

ATD modulates visuospatial memory performance in IBS

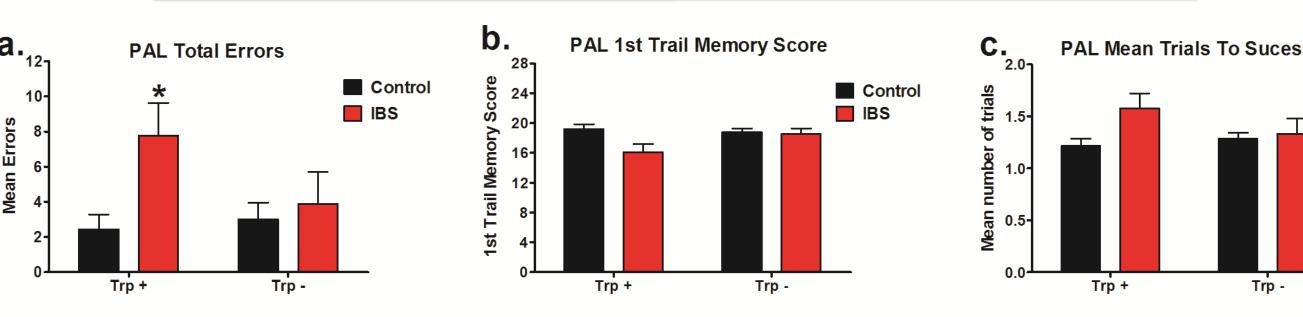


Figure 6. a. There was a significant main effect of group (F(1, 21)= 4.479, p = 0.046, η_0^2 = 0.176) for PAL total errors (F(1, 21)= 2.197, p = 0.153, η_0^2 = 0.095). Following the control (Trp+) drink (t(21)= 2.924, p = 0.016), patients with IBS made significantly more errors on the PAL; b. Using a Bonferroni correction, t-tests showed no group differences following the control (Trp+; p=0.032) or ATD (Trp-; p>0.9) drink. c. similarly, t-test with Bonferroni correction showed no group difference following each treatment for PAL mean trials to success (both p>0.025). Data are expressed as mean ± SEM.

ATD had no effect on additional cognitive, mood or symptom related measures in patients or controls

5. Conclusions

- Our results further question the specificity of ATD as an exclusively serotonergic challenge and suggest that via kynurenine production, this protocol may impact on cognition.
- The impact of ATD on glutamatergic and cholinergic neurotransmitter systems may lead to visuospatial memory impairments. However, this effect only emerged in our vulnerable IBS cohort who have preexisting alterations in both kynurenine production and cognitive performance.
- These data have important implications for the current conceptual basis and specificity of the ATD protocol.

Acknowledgements & Disclosure

The Alimentary Pharmabiotic Centre is a research centre funded by Science Foundation Ireland (SFI), through the Irish Government's National Development Plan (NDP). The authors and their work were supported by SFI (grant nos. 02/CE/B124 and 07/CE/B1368, and currently via grant number SFI/12/RC/2273). GC is supported by a NARSAD Young Investigator Grant (Grant no 20771) from the Brain and Behavior Research Foundation. GC, JFC, TD and APA are also funded by the Irish Health Research Board (HRB) Health Research Awards (grant no HRA_POR/2011/23). The authors (TD, JFC, GC and EMMQ) received support from UCC's Strategic Research Fund towards the purchase of CANTAB software licenses. The authors wish to acknowledge the facilities provided by the HRB Clinical Research Facility at UCC, Mercy Hospital, Cork. The authors declare no conflict of interest.











References

7. Schmitt et al., (2000). Journal of Psychopharmacology, 14, 21-9.

